

EARTHCHECK

EXECUTIVE SUMMARY

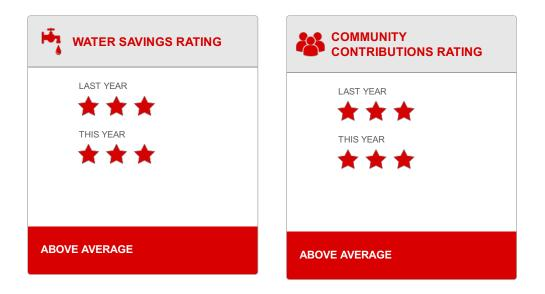
2020 - 2021

SUCCESSES



1

AREAS FOR IMPROVEMENT

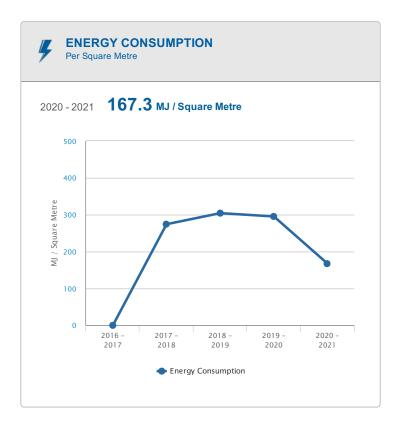


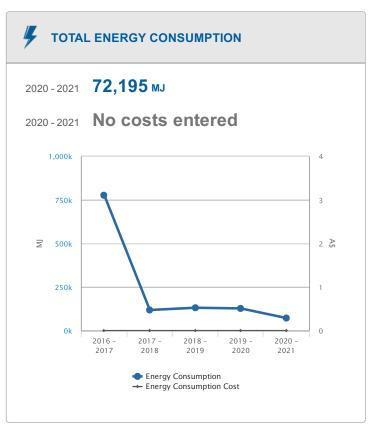
HOW YOU COMPARE TO YOUR COMPETITORS

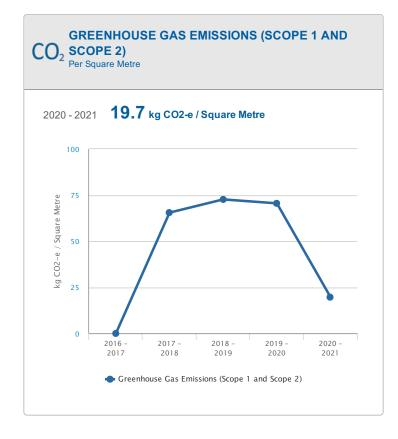
REGIONAL LEADER 🖉 ABOVE AVERAGE 🕕 BELOW AVERAGE	
ENERGY CONSUMPTION MJ / Square Metre	GREENHOUSE GAS EMISSIONS (SCOPE 1 AND CO ₂ SCOPE 2) kg CO2-e / Square Metre
EARTHCHECK 167.3 REGIONAL LEADER 217.0 REGIONAL AVERAGE 310.0	EARTHCHECK 19.7 REGIONAL LEADER 44.6 REGIONAL AVERAGE 63.7
POTABLE WATER CONSUMPTION L / Square Metre	WASTE SENT TO LANDFILL
EARTHCHECK 416.4 REGIONAL LEADER 422.7	EARTHCHECK 0.856 (a) (b) REGIONAL LEADER 13.8
REGIONAL AVERAGE 603.8	regional average 19.7

YOUR PROGRESS

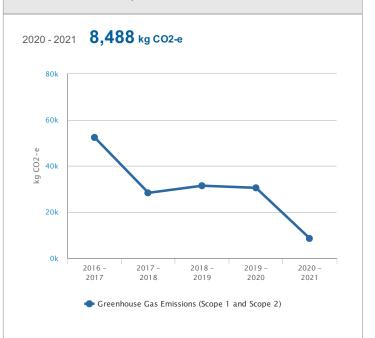
4

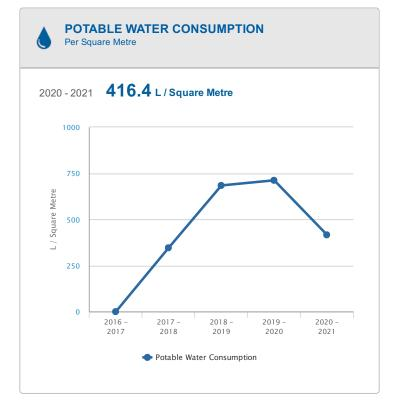


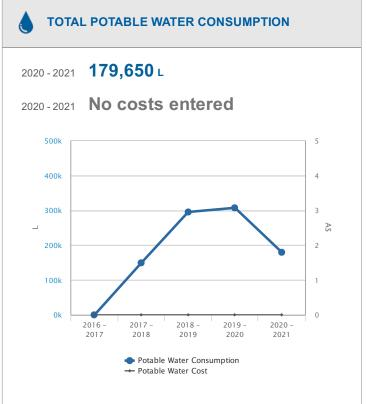




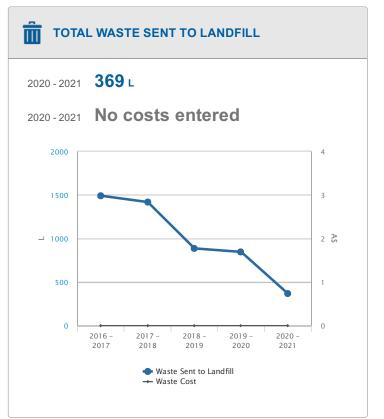
CO_2 TOTAL GREENHOUSE GAS EMISSIONS (SCOPE 1 AND SCOPE 2)











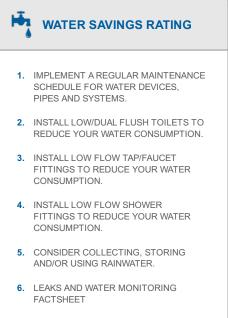
ı İQ

EXPLORE YOUR PERFORMANCE

More information about your performance including trends and breakdowns can be found in MyEarthCheck.

5

RECOMMENDED ACTIONS



- 7. REDUCING WATER CONSUMPTION (I) FACTSHEET
- 8. REDUCING WATER CONSUMPTION (II) FACTSHEET
- 9. IF YOU WOULD LIKE PERSONALISED ADVICE ON WATER SAVING STRATEGIES, PLEASE CONTACT EARTHCHECK.

